

# **Daily Derivatives & Market Report**

	CONTENTS
Page No.	Particulars
2	Market Summary
3	Nifty Futures – Derivatives Snap
4	Bank Nifty Futures – Derivatives Snap
5	Activity in Nifty Options
6	What do Nifty Technical suggest
7	Derivative Analysis
8	Disclaimer

# Index Trend Analysis

Pivot(Daily)	Close	S2	<b>S</b> 1	Pivot	R1	R2	Daily	Weekly	Monthly
Nifty	11724	11630	11677	11752	11800	11875	Neutral	Neutral	Buy
Sensex	39311	38815	39005	39391	39501	39808	Neutral	Neutral	Buy
Nifty Futures	11755	11658	11706	11775	11823	11891	Neutral	Neutral	Buy
Bank Nifty	30628	30395	30512	30658	30775	30922	Neutral	Neutral	Buy
CNX IT	16189	16030	16110	16234	16314	16439	Neutral	Buy	Buy
CNX Midcap	17412	17222	17317	17381	17477	17541	Neutral	Sell	Buy
CNX Small Cap	6146	6084	6115	6154	6185	6224	Sell	Sell	Neutral



#### Market Summary

Domestic Indices	Close	Points	% Chg
SENSEX	39194.5	-407.1	-1.0
NIFTY	11724.1	-107.7	-0.9
MIDCAP	14624.6	-55.5	-0.4
SMLCAP	14084.2	19.4	0.1
BSEFMC	11309.8	-103.9	-0.9
AUTO	17748.4	-237.1	-1.3
POWER	2016.1	2.1	0.1
REALTY	2120.8	-13.2	-0.6
BSE IT	15923.7	-103.3	-0.6
BANKEX	34458.9	-148.6	-0.4
OILGAS	14854.8	-110.7	-0.7
METAL	10910.6	-26.6	-0.2

Currency Futures	Close	Pre. Pts	% Chg
26-Jun-19 EUR-INR	78.75	78.64	0.13
26-Jun-19 USD-INR	69.60	69.49	0.16
26-Jun-19 GBP-INR	88.08	88.27	-0.21
26-Jun-19 JPY-INR	64.76	64.52	0.38

Advance/ Decline	Adv	Dec	Un Ch.
NSE	897	919	111
BSE	1185	1295	169

FII/DII Capital Mkt*	Buy	Sell	Net
FII	11105	11836	(731)
DII	3327	2881	446

\*NOTE: - FII AND DII data figure is provisional

#### Market Commentary

Friday turned out to be a horrible day for the Indian equity markets, as both the larger peers, Sensex and Nifty closing lower by over 400 and 100 points, respectively. The markets made a weak start of the day, affected by Reserve Bank of India Governor Shaktikanta Das' statement that the Indian economy has been clearly losing traction and needs a decisive monetary policy to promote growth. He also favoured shifting the stance of monetary policy from neutral to accommodative to send a clear signal, indicating that more measures could be taken in the near future to boost growth. Traders were also worried with the Reserve Bank of India's (RBI) report stating that both bank credit and deposits slowed to 9.92 percent and 12.31 percent at Rs 96.52 lakh crore and Rs 125.40 lakh crore, respectively, for the fortnight ending June 7.

Key Indices remained under the grip of bears throughout the day, with a report indicating that the merger and acquisition activity recorded an 87 percent fall in terms of value and a 27 per cent drop in volume last month, due to weakness in the rupee, spike in crude oil prices and indecisiveness among investors until results of the general elections. The street paid no heed towards the Retirement fund body, Employment Provident Fund Organisation's (EPFO) latest 'Provisional Estimate of Net Payroll' data report which showed that India created 10,43,044 new jobs in the first month of current fiscal i.e. April 2019. The job creation for the last fiscal (2018-19) stood at 61,12,223.

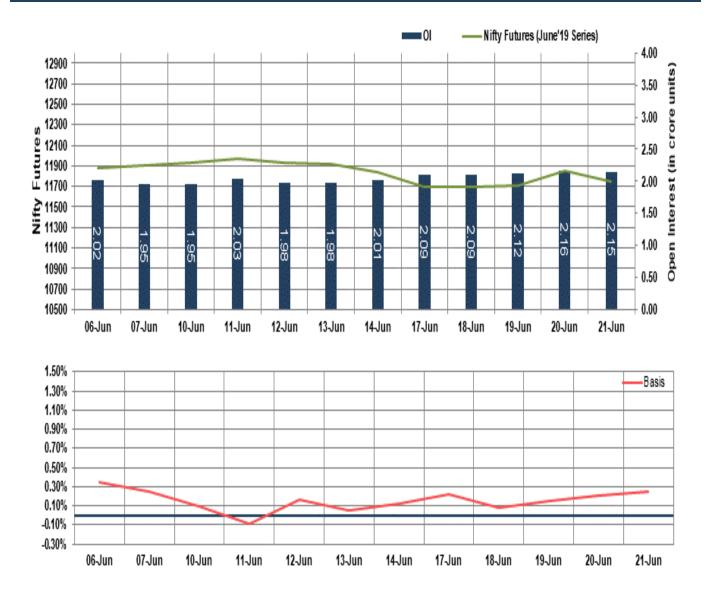
#### Market Turnover & FII Derivative Data

Market TO	Current	Previous	Net%
BSE CASH	2553	2442	5
NSE CASH	41378	34786	19
NSE FO	779766	2632425	(70)

FII Derivatives	Buy	Sell	Net
Ind. Futures	2888	3048	(160)
Ind. Options	160386	160064	322
Stk. Futures	15593	15554	39
Stk. Options	6167	6280	(113)

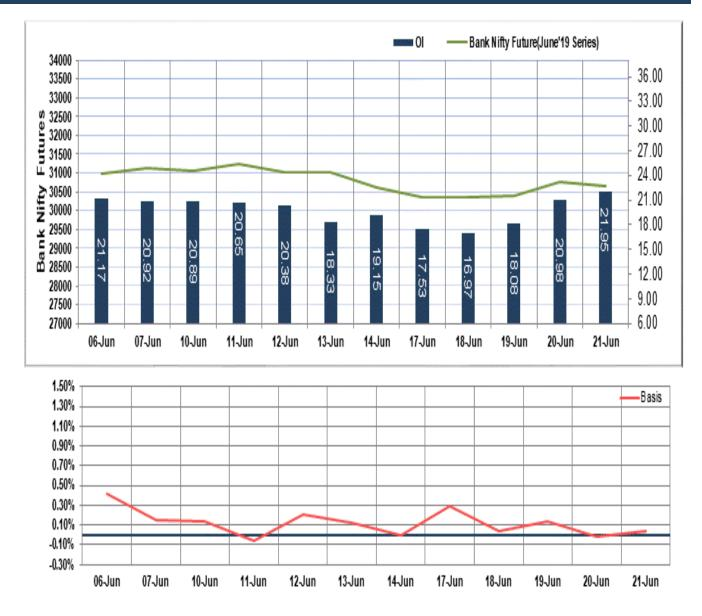


# Nifty Futures



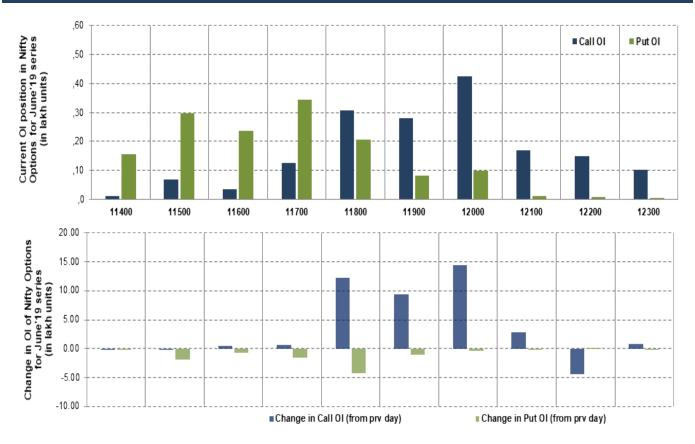


## Bank Nifty Futures





## Nifty Options



Note – Change in OI of Nifty Options refers to change from previous trading day Source-NSE, SIHL Derivatives Research (Institutional Equities)

- → Among Nifty calls 12,000 SP from the June month expiry was the most active call with an addition of 1.44 million in open interest.
- $\rightarrow$  Among Nifty puts, 11,700 SP from the June month expiry was the most active put with a reduction of 0.17 million open interests.
- → The maximum OI outstanding for Calls was at 12,000 SP (4.23mn) and that for Puts was at 11,700 SP (3.42mn)



#### Nifty Technical & Indices Levels



Nifty Cash prices have settled at 11724.10 down by 0.84 percent from the previous close. On the upper side it has resistance of 11800 and 11850 levels, while lower side it has support of 11650 and 11600 levels. Intraday traders should be cautious and take position accordingly.



Fresh Longs ↑ Open Interest ↑ Price							
Scrip	Prev. OI	Cur. OI	% Chg. Ol	LTP	Price % Chg		
IBULHSGFIN	1,36,45,000	1,58,32,000	16.03	612.05	1.91		
UPL	98,34,600	1,12,48,800	14.38	893.30	2.41		
CONCOR	19,28,742	21,85,074	13.29	555.95	1.82		
TECHM	1,12,76,400	1,27,39,200	12.97	735.40	1.02		
Short-Covering + Open Interest	Price						
Scrip	Prev. OI	Cur. OI	% Chg. Ol	LTP	Price % Chg		
TATAELXSI	13,32,400	12,86,000	-3.48	861.00	0.57		
DCBBANK	23,40,000	22,50,000	-3.85	229.25	0.33		
INDIACEM	1,24,33,500	1,17,45,000	-5.54	95.90	1.00		
RPOWER	5,59,52,000	5,23,52,000	-6.43	5.45	2.83		
Fresh Shorts↑Open Interest↓ P							
Scrip	Prev. OI	Cur. OI	% Chg. Ol	LTP	Price % Chg		
UJJIVAN	43,40,800	57,34,400	32.10	295.00	-6.95		
PVR	6,24,400	7,31,200	17.10	1613.40	-1.96		
COALINDIA	2,52,42,800	2,93,23,800	16.17	256.65	-1.76		
CHOLAFIN	31,12,500	35,80,000	15.02	273.80	-3.34		
Long Unwinding + Open Interest	↓ Price						
Scrip	Prev. OI	Cur. OI	% Chg. Ol	LTP	Price % Chg		
IFCI	2,92,25,000	2,79,65,000	-4.31	8.10	-1.22		
TATACOMM	13,30,000	12,56,000	-5.56	487.20	-2.61		
CGPOWER	1,12,32,000	1,02,48,000	-8.76	28.80	-2.04		
RELCAPITAL	1,14,79,500	1,02,76,500	-10.48	63.85	-4.99		



#### Disclaimer:

The Information provided by SMS or in newsletter or in any document has been prepared by Shah Investor's Home Ltd (SIHL). The Information provided by SMS or in newsletter does not constitute an offer or solicitation for the purchase or sale of any financial instrument or as an official confirmation of any transaction. The information contained herein is from publicly available data or other sources believed to be reliable, but we do not represent that it is accurate or complete and it should not be relied on as such. SIHL or any of its affiliates/ group companies shall not be in any way responsible for any loss or damage that may arise to any person from any inadvertent error in the information contained in this report or SMS. This Information provided by SMS, reports or in newsletter is provided for assistance only and is not intended to be and must not alone be taken as the basis for an investment decision. The user assumes the entire risk of any use made of this information. Each recipient of this Information provided by SMS, report or in newsletter should make such investigation as it deems necessary to arrive at an independent evaluation of an investment in the securities of companies referred to in this information provided by SMS, report or in newsletter should make such investigation provided by SMS, report or in newsletter should make such investigation provided by SMS, report or in newsletter should make such investigation provided by SMS, report or in newsletter (including the merits and risks of such investment. The investment discussed or views expressed may not be suitable for all investors. This information is strictly confidential and is being furnished to you solely for your information.

The information should not be reproduced or redistributed or passed on directly or indirectly in any form to any other person or published, copied, in whole or in part, for any purpose. The information provided by report or SMS is not directed or intended for distribution to, or use by, any person or entity who is a citizen or resident of or located in any locality, state, country or other jurisdiction, where such distribution, publication, availability or use would be contrary to law, regulation or which would subject SIHL and affiliates/ group companies to any registration or licensing requirements within such jurisdiction. The distribution provided by SMS or in newsletter in certain jurisdictions may be restricted by law, and persons in whose possession this Information provided by SMS, report or in newsletter comes, should inform themselves about and observe, any such restrictions. The information given or Information provided by SMS, report or in newsletter is as of the date of the issue date of report or the date on which SMS provided and there can be no assurance that future results or events will be consistent with this information. This information is subject to change without any prior notice. SIHL reserves the right to make modifications and alterations to this statement as may be required from time to time. However, SIHL is under no obligation to update or keep the information current.

Nevertheless, SIHL is committed to providing independent and transparent recommendation to its client and would be happy to provide any information in response to specific client queries. Neither SIHL nor any of its affiliates, group companies, directors, employees, agents or representatives shall be liable for any damages whether direct, indirect, special or consequential including lost revenue or lost profits that may arise from or in connection with the use of the information. Past performance is not necessarily a guide to future performance. The disclosures of interest statements incorporated in the Information provided by SMS, report or in newsletter are provided solely to enhance the transparency and should not be treated as endorsement of the views expressed in the report. The analyst for this report certifies that all of the views expressed in this report accurately reflect his or her personal views about the subject company or companies and its or their securities, and no part of his or her compensation was, is or will be, directly or indirectly related to specific recommendations or views expressed in this report.

#### About Us:

Shah Investor's Home Ltd (SIHL) is an ISO 9001:2008 Certified financial Services Company established in 1994 at Ahmadabad, Gujarat. Customer satisfaction is guaranteed through our diversified product portfolio, professional management and customer first attitude. SIHL was the first broking house in Gujarat with membership in National Securities Depository Ltd (NSDL) and was the first broking name providing services in NSE F&O in Ahmedabad. Today, SIHL ranks among the top most players in Gujarat in retail stock broking area with 45 branches, 350 franchisee across India and providing service to more than 1,25,000 clients.